
The Ultimate Guide to Finch and Canary Care

If you're thinking about welcoming a finch or canary into your life, or if you're already a proud owner, this guide is for you. Inside, you'll find everything you need to know to provide your feathered friend with a long, happy, and healthy life.

Choosing the Right Finch or Canary

There are many different types of finches and canaries, so it's important to do some research to find the right one for you. Consider your lifestyle, personality, and the amount of time you can dedicate to caring for your bird.



BASIC GUIDE TO FINCHES AND CANARIES CARE: Step by step tips to care for finches and canaries guide for beginners by Sharon Hernes Silverman

★★★★★ 4.5 out of 5
Language : English
File size : 424 KB
Text-to-Speech : Enabled
Screen Reader : Supported
Enhanced typesetting : Enabled
Print length : 10 pages
Lending : Enabled



Some popular types of finches include:

- Zebra finches
- Society finches

- Gouldian finches
- Lady Gouldian finches
- Canaries

Canaries are generally larger than finches and have a more melodious song. They are also more social and can be kept in pairs or small groups.

Setting Up Your Finch or Canary's Home

Once you've chosen your bird, it's time to set up its home. The cage should be spacious enough for your bird to move around comfortably and should have plenty of perches, toys, and food and water dishes.

Here are some tips for choosing a cage:

- The cage should be at least 18 inches long, 12 inches wide, and 12 inches high for a single bird. For multiple birds, the cage should be larger.
- The cage should be made of sturdy materials, such as metal or stainless steel.
- The cage should have a variety of perches of different sizes and shapes. This will help to keep your bird's feet healthy and prevent pressure sores.
- The cage should have plenty of toys to keep your bird entertained.
 Toys can include mirrors, bells, ladders, and swings.
- The cage should have two food dishes and two water dishes. The food dishes should be filled with a high-quality seed mix and the water dishes should be filled with fresh water daily.

Feeding Your Finch or Canary

A healthy diet is essential for your finch or canary's health and happiness. The best diet for your bird is a combination of high-quality seed mix, fresh fruits and vegetables, and a source of protein.

Here are some tips for feeding your finch or canary:

- Feed your bird a high-quality seed mix that is specifically designed for finches or canaries.
- Offer your bird fresh fruits and vegetables daily. Good choices include apples, bananas, berries, carrots, and leafy greens.
- Provide your bird with a source of protein, such as hard-boiled eggs, cooked chicken, or mealworms.
- Feed your bird small amounts of food several times a day, rather than one large meal.
- Make sure your bird has access to fresh water at all times.

Caring for Your Finch or Canary's Health

Regular veterinary care is essential for your finch or canary's health. Your veterinarian can provide vaccinations, check for parasites, and treat any illnesses or injuries that your bird may develop.

Here are some tips for caring for your finch or canary's health:

- Take your bird to the veterinarian for regular checkups.
- Vaccinate your bird against common diseases, such as avian influenza and Newcastle disease.

- Check your bird for parasites regularly and treat any infestations promptly.
- Provide your bird with a clean and healthy environment.
- Monitor your bird's behavior and appearance. Any changes could be a sign of illness or injury.

Breeding Finches and Canaries

If you're interested in breeding finches or canaries, it's important to do your research and to be prepared for the responsibilities involved. Breeding birds can be a rewarding experience, but it's also important to be aware of the potential risks and challenges.

Here are some tips for breeding finches and canaries:

- Pair up compatible birds. Compatible birds will get along well and be more likely to produce healthy offspring.
- Provide your birds with a nesting box. The nesting box should be made
 of a soft material, such as hay or cotton, and should be placed in a
 quiet and private location.
- Feed your birds a high-quality diet. Breeding birds need extra nutrients to support the development of their eggs and chicks.
- Monitor your birds closely during the breeding process. Watch for any signs of illness or injury, and intervene if necessary.

Finches and canaries are beautiful and rewarding pets. With proper care, they can provide you with years of companionship and enjoyment. By

following the tips in this guide, you can help your finch or canary live a long, healthy, and happy life.




BASIC GUIDE TO FINCHES AND CANARIES CARE: Step by step tips to care for finches and canaries guide

for beginners by Sharon Hernes Silverman


★★★★★ 4.5 out of 5
Language : English
File size : 424 KB
Text-to-Speech : Enabled
Screen Reader : Supported
Enhanced typesetting : Enabled
Print length : 10 pages
Lending : Enabled





Unlock the Power of Microsoft Word: A Comprehensive Guide for Beginners

Microsoft Word is a widely used word processing software that has become an indispensable tool for various writing and editing tasks. Whether you're a student, a...



Andrea Carter and the Price of Truth: A Thrilling Adventure Unraveling the Circle Adventures' Secrets

Get ready for an unforgettable adventure as we delve into the pages of Andrea Carter and the Price of Truth, a gripping novel that follows the compelling journey...