## How to Care for Discus Fish and Turtles Like an Expert: Aquarium and Turtle Mastery

#### : Embarking on a Journey of Aquatic Mastery

The allure of discus fish and turtles captivates countless enthusiasts, beckoning them into the enchanting world of aquatic creatures. These exquisite specimens, known for their vibrant colors and graceful movements, invite you to delve into the intricacies of their care. If you aspire to become an expert in the art of discus fish and turtle husbandry, this comprehensive guide will serve as your indispensable companion.



### How to Care for Discus Fish Like an Expert (Aquarium and Turtle Mastery Book 3) by David Chipperfield

★★★★ 4.2 out of 5
Language : English
File size : 819 KB
Text-to-Speech : Enabled
Screen Reader : Supported
Print length : 84 pages
Lending : Enabled



Within these pages, you will embark on a journey of discovery, unlocking the secrets to providing your beloved discus fish and turtles with an optimal environment for their well-being and longevity. From meticulously selecting the ideal aquarium setup to mastering water parameters and nutrition, we will guide you through every facet of expert care.

#### **Part 1: Discus Fish Mastery**

#### **Aquarium Setup: Creating a Haven for Discus**

Establishing a thriving environment for discus fish begins with a carefully planned aquarium setup. These delicate creatures demand pristine water conditions, so meticulous attention to filtration, temperature regulation, and water parameter monitoring is paramount.

- Choosing the right size aquarium: Provide ample space for your discus to swim and explore. A minimum of 55 gallons is recommended for a small group.
- **Filtration:** Invest in a high-quality filter system capable of handling the bioload of your discus. Canister filters are a popular choice due to their efficiency and ability to remove fine particles.
- Heating and temperature regulation: Maintain a stable water temperature between 82-86°F (28-30°C). Use a submersible heater with a thermostat to ensure optimal temperature control.
- Water chemistry: Discus fish prefer soft, acidic water with a pH of 6.0-6.5 and a hardness of 2-4 dGH. Regular water testing and adjustments are crucial to maintaining water quality.

#### Feeding and Nutrition: Sustaining Discus Health

A well-balanced diet is essential for the growth and vitality of discus fish. Offer a variety of foods, including live or frozen brine shrimp, bloodworms, daphnia, and high-quality commercial discus pellets.

• **Frequency:** Feed discus fish several small meals throughout the day instead of one large meal.

- Variety: Provide a diverse diet to ensure your discus receive all the necessary nutrients.
- Soaking: Soaking live or frozen foods in garlic or vitamins can enhance their nutritional value.

#### Health and Disease: Safeguarding Discus Well-being

Proactively monitoring your discus fish for signs of illness is crucial for prompt intervention and treatment. Common diseases include discus plague, hole-in-the-head disease, and skin flukes.

- **Regular checkups:** Observe your discus regularly for any unusual behavior, changes in appearance, or loss of appetite.
- Quarantine: Introduce new discus to a separate quarantine tank to prevent the spread of any diseases.
- Preventive measures: Maintain excellent water quality, avoid overfeeding, and provide a stress-free environment to minimize the risk of disease.

#### **Part 2: Turtle Mastery**

#### **Enclosure Setup: Designing a Turtle Haven**

Creating a suitable enclosure for your turtle involves providing ample space, access to both land and water, and proper lighting and heating.

- **Size:** The minimum enclosure size for a small turtle is 20 gallons, with an additional 10 gallons for each additional turtle.
- Land area: Provide a dry basking area where your turtle can warm up and rest.

- Water area: The water depth should be deep enough for your turtle to swim comfortably, but shallow enough to allow it to reach the surface for air.
- Lighting and heating: Use a combination of UVA and UVB bulbs to provide essential vitamins and heat. Maintain a basking area temperature of 85-90°F (29-32°C) and a water temperature of 75-80°F (24-27°C).

#### **Feeding and Nutrition: Fueling Turtle Growth**

Turtles are omnivorous and require a balanced diet consisting of both plant and animal matter. Offer a variety of foods, including leafy greens, fruits, insects, and commercial turtle pellets.

- **Frequency:** Feed adult turtles every other day or three times a week. Juveniles may need to be fed daily.
- Variety: Provide a diverse diet to meet your turtle's nutritional needs.
- Supplements: Supplement your turtle's diet with calcium and vitamins as needed, especially if they are not receiving a balanced diet.

#### **Health and Disease: Ensuring Turtle Well-being**

Monitoring your turtle for signs of illness is crucial for early diagnosis and treatment. Common diseases include respiratory infections, shell rot, and internal parasites.


 Regular checkups: Regularly inspect your turtle for any abnormalities or changes in behavior.

- Quarantine: Introduce new turtles to a separate quarantine tank to prevent the spread of any diseases.
- Preventive measures: Maintain excellent water quality, provide a clean and spacious enclosure, and offer a healthy diet to minimize the risk of disease.

#### : The Journey of Mastery

Mastering the art of discus fish and turtle care is a rewarding endeavor that requires dedication, patience, and a deep understanding of their unique needs. By following the principles outlined in this comprehensive guide, you will empower yourself with the knowledge to provide your beloved creatures with the optimal environment for their well-being and flourishing.


Remember, the journey of mastery is an ongoing process, filled with both triumphs and learning experiences. Embrace the challenges, seek knowledge from experienced hobbyists, and always prioritize the welfare of your aquatic companions. May this guide serve as your constant companion as you embark on this extraordinary adventure.



### How to Care for Discus Fish Like an Expert (Aquarium and Turtle Mastery Book 3) by David Chipperfield


★★★★★ 4.2 out of 5
Language : English
File size : 819 KB
Text-to-Speech : Enabled
Screen Reader : Supported
Print length : 84 pages
Lending : Enabled





### **Unlock the Power of Microsoft Word: A Comprehensive Guide for Beginners**

Microsoft Word is a widely used word processing software that has become an indispensable tool for various writing and editing tasks. Whether you're a student, a...



# Andrea Carter and the Price of Truth: A Thrilling Adventure Unraveling the Circle Adventures' Secrets

Get ready for an unforgettable adventure as we delve into the pages of Andrea Carter and the Price of Truth, a gripping novel that follows the compelling journey...